

TUBE TOOLS



SHINGARE INDUSTRIES PVT LTD

MANUFACTURER & EXPORTER OF

Tube Cleaners, Tube Expanders, Tube Tools, Pipe Beveling Machines, Plate Bevellers, High Pressure Water Jetting Machine & Tapping Machine Education is necessary but not a pre-requisite for success in life. Bhartiya Industries is the best example of this theory. **Mr. Suryakant Shingare** (HARIBHAI), the founder of the company is a non-matriculate technocrat with more than 10 years experience in flexible shaft manufacturing. He founded this company in 1989.



BHÁRTIYÁ

Basic Products:

Engineering products is our forte. We manufacture engineering products such as tube expander, tube cleaner, tube tools, hydraulic tube expansion, tube pulling, and pipe beveling machines. We also deal in manufacture of flexible shaft grinders, construction equipment, hydraulic torque wrench, impact socket, pneumatic tapping machines, and many more...

Brief History of the Company:



We were a small industry until 2003 engaged in production and supply of different types of flexible shafts for tube cleaning, brushes, flexible shaft grinder, and concrete vibrators. The year 2003 was a watershed year for the company.

Mr. Pradip Shingare, son of **Mr. Hari Shingare**, graduated from Mumbai University with a degree in Mechanical Engineering. He had great plans to take the company forward on the route to expansion. He ventured into export of the engineering products. By 2008, the company acquired the reputation as the largest exporter of tube cleaning machines and flexible shafts in India.

The year 2009 saw the expansion of the company into manufacture of products such as Tube expander, tube tools, and tube pulling machines. The company witnessed a record double-digit growth in this product range. In 2011, the company started developing a product range of pipe beveling machines. These machines are extremely popular in India as well as in the overseas market. The year 2013 witnessed the company foray into imports of different types of tools such as tapping tools, grinding tools, etc making us the leading player in India in these categories.

The year 2015 saw us entering into the sugar industry component with the manufacture of the Heavy Duty Sugar Dust Collector machine, FlexRepair40 machine.

In 2016, we added **SHINGARE INDUSTRIES PVT. LTD.** a new company in our group. We were awarded ISO 9001:2015 certification for strictly followed quality norms and processes.

Dedicated Staff:

We have a dedicated team of more than 40 people, many of whom are with us since the early days of the company. We have an excellent blend of youth, knowledge, and experience in our ranks.

Export oriented:

We export over 60% of our products to more than 55 countries all over the globe.

Expansion:

We feel the need to expand our business to enable us to serve the people of this country better. With this aim in mind, we established a new company in the name of SHINGARE INDUSTRIES PVT. LTD.

Our main motto of business is "Growth with Trust."

Our mission is to innovate and create an import substitute products in India.

Sr. No.	Product	Page
1.	Pipe Beveling Machine BBM-1625,3000,8000	4
2.	Pipe Beveling Machine Tools	5
3.	Pipe Beveling Machine	6
4.	Narrow Width Pipe Beveling Machine-PBM-15	7
5.	Plate Beveling Machine VERSO PB-15	8
6.	Pipe Cutting & Beveling Machine	9
7.	Pipe Cutting & Beveling Machine (AUTO CENTER)	10
8.	Pipe Cutting & Beveling Machine (Tooling Chart)	11
9.	Pipe Cutting & Beveling Machine (Tooling Chart)	12
10.	Pipe Cutting & Beveling Machine (Tooling Chart)	13
11.	Flange Facing Machine SSFFM Series	14
12.	Flange Facing Machine Pipe Accessories	15
13.	Flange Facing Machine Accessories	16

CONTENTS

Our Successful Participation in Trade Fairs and Conventions in INDIA and Overseas.



SISSTA BENGALURU 2015



SISSTA, TIRUPATI 2017



SISSTA, CHENNAI 2016



MAHATECH, PUNE 2015



STAI, NEW DELHI 2016

PIPE BEVELING MACHINE

BBM-1625



The **BBM-1625** is light weight and powerful machine for pipe facing, pipe beveling, and weldpreparation. This pipe beveler is compact, easy for handling and quick setup. This pipe beveling machine used for jobs in restricted access area.

Drive	Pneumatic	Electric
Locking Range (mm)	20 - 42	20 - 42
Idal Speed (RPM)	400	250
Torque (Nm)	27.5	45.0
Feeding Stroke (mm)	23	23
Pneumatic Power (HP)	0.45	-
Air Consumption (cfm)	16	-
Air Pressure (psi)	90	-
Electric Power (watts)	-	59.5
Weight (kg)	4.5	5.5



BBM-3000

The **BBM-3000** is a very popular pipe beveling machine. It is versatile and powerful machine.Quick interchangeability of locking jaws to suit wide range of diameters. This pipe beveling machine is used for pipe beveling, tube facing or tube beveling operation.

Drive	Pneumatic	Electric	Hydraulic
Locking Range (mm)	28 - 76	28 - 76	28 - 76
Idal Speed (RPM)	110	140	192
Torque (Nm)	84	138	140
Feeding Stroke (mm)	40	40	40
Pneumatic Power (HP)	0.83	-	-
Air Consumption (cfm)	42	-	-
Air Pressure (psi)	90	-	-
Electric Power (watts)	-	595	-
Weight (kg)	10.5	16.0	15.6



To view demo of above machine please visit our below youtube link <u>https://youtu.be/0YGcxy7UDNw</u> (If you cannot click below then either copy and paste the same in the browser or scan below QR code)



BBM-8000

The **BBM-8000** is a heavy duty pipe beveling machine, pipe facing machine, with wide range tube ID. This beveling machine is design to bevel face and weld age preparation for heavy wall thickness tubes. Modular and ergonomic design with high torque to suit in toughest heavy duty working condition.

Drive	Pneumatic	Electric
Locking Range (mm)	51 - 203	51 - 203
Idal Speed (RPM)	40	40
Torque (Nm)	220	240
Feeding Stroke (mm)	40	40
Pneumatic Power (HP)	0.9	-
Air Consumption (cfm)	40	-
Air Pressure (psi)	90	-
Electric Power (watts)	-	1800
Weight (kg)	26.5	30.0

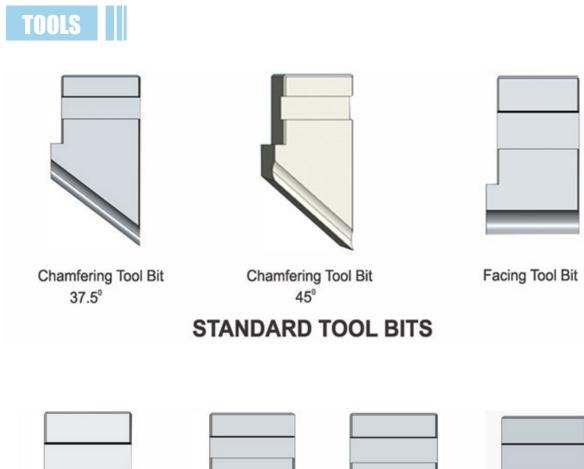


To view demo of above machine please visit our below youtube link https://youtu.be/fPAZ8ZQK3iU (If you cannot click below then either copy and paste the same in the browser or scan below QR code)

4

PIPE BEVELING MACHINE










Internal Bevelling





J Groove

OPTIONAL TOOL BITS

INSERT TYPE TOOL BITS



PIPE BEVELING MACHINE



PIPE BEVELING MACHINE FOR SIZE ABOVE 8" (200MM)

PIPE THICKNESS FROM 15MM TO 75MM

FEATURES

The Machine has automatic fee mechanism which is easy to operate, it also adjust the cutting quantity and beveling angel can be adjusted from 0 degree to 45 degree.

Pipe wall thickness from 15 mm to 75 mm the machine can be used easily & used as a flange facing tools.

DRIVING TYPE

Electric Model:- It is Electrically driven with high performance motor to drive, 220v, 1 phase, Voltage,

50-60 Hz frequency, 1.5 HP -3.0HP Power.

PNEUMATIC MODEL: A Pneumatic moter adopts to drive 10-25 bar is Air woking pressure, 1000-2000L/min is Air consuming flux. Mostly used at dangerous operation places & for inflamable.



To view demo of above machine please visit our below youtube link <u>https://youtu.be/NSr_Cr-Ip34</u> (If you cannot click below then either copy and paste the same in the browser or scan below QR code)



TECHNICAL PARAMETER

ELECTRIC MODEL	PNEUMATIC MODEL	WORKING RANGE	WORKING RANGE	MAX.WALL THICKNESS (MM)	ROTATING RATE (RPM)
		(Inner Diameter / Mm)	(Outer Diameter / Mm)		
BBM-28E-II	BBM-28P-II	16-28	19-38	15	50
BBM-76E-II	BBM-76P-II	28-76	32-89	15	55
BBM-120-E-II	BBM-120P-II	40-112	48-120	12	30
BBM-159-E-II	BBM-159P-II	65-159	72-168	12	8
BBM-330-E-II	BBM-330P-II	150-330	160-356	75	14
BBM-600-E-II	BBM-600P-II	300-600	320-630	75	10
BBM-820-E-II	BBM-820P-II	600-820	620-850	75	8
BBM-1020-E-II	BBM-1020P-II	820-1020	840-1050	75	7



BBM-820E-II



BBM-600P-II



To view demo of above machine please visit our below youtube link <u>https://youtu.be/6ilUfObsprl</u> (If you cannot click below then either copy and paste the same in the browser or scan below QR code)

()

NARROW WIDTH PIPE BEVELING MACHINE

The machine is designed for pipe end beveling of small diameter, pipe out mounted compact installation. It is used in pipe end beveling process of professional equipments & on-site overhaul.

e.g. Water cooled wall, over heater, re-heater, fuel economizer, boiler & fire thermo electricity, etc.

HighQuality beveling tool which can process different grades of carbon steels, alloyed steels, stainless steels & other materials of metal pipes.

An outside caliper is fixed in proper position, simple and light, precise centering, steady mount and convenient operation.

DRIVING TYPE

Electric: 1 phase, 230volts, 50-60 Hz, Power 1.4 KW

PNEUMATIC

It uses pneumatic drive of 5 to 7 bar air pressure with air flow of 53-70 CFM.

Electric Drive	Pneumatic Drive	Working Range	Wall Thickness	Speed
BNFC - 53 - II	BNFC - 53P - II	Dia. 14 - 53	8 mm Max.	56 RPM
BNFC - 76 - II	BNFC - 76P - II	Dia. 25 - 76	12mm Max.	48 RPM

To view demo of above machine please visit our below youtube link https://youtu.be/tq7Wj3wBBWM (If you cannot click below then either copy and paste the same in the browser or scan below QR code)

LATE BEVELING MACHINE



Land Width	:	15mm Max. Progressively adjustable.
Bevel Angle	:	30- 60 degree progressively adjustable
Weight	:	18 Kg.
Motor	:	3 Phase, 400/440 Volts,
		1.1KW, 2800 RPM, 50-60 Hz
Model	:	PB M-15











This machine is handy and flexible unit for the preparation of welding beveling deburing of the material. It has low weight (Compared with our other similar machines) which enables to use at almost every workplace and a rattling-free, steady, milling operation. The handling and operation is easy and safe. The machine is suitable for milling steel, VA, Cast Iron, non-ferrous heavy metal with one hand operation.

Smooth and flat beveling face layer of oxide, facilitate for welding.

It meet the need K,V,X &Y types of welding point



PLATE BEVELING MACHINE



VERSO PB-15: The VERSO PB-15 is a versatile, light weight, compact, portable beveling machine for use on flat, curved or rolled plate.

It can also use for OD and ID bevels on pipe, including chamfering, and can deburr and countersink holes with a minimum diameter of 1-9/16" (40 mm). Interchangeable bevel milling heads, utilizing indexable carbide inserts, are available for bevel angles of 22.5°, 30°, 37.5°, 45° and 60°. A radius milling head is also available with indexable carbide inserts to radius plate edges with a perfect 2, 3, & 4 radius.

The VERSO PB-15 is equipped with a simple bevel depth adjustment, overload protection and electronic speed control for use on a variety of materials, including aluminium and steel. The compact design makes the VERSO PB-15 an excellent machine for many fabrication applications.

The VERSO PB-15 is highly efficient for edge weld preparation and for producing radiused plate edges for optimal paint and coating adhesion.

FEATURES

- Versatile tool which can be used to bevel or radius mill straight edges, contours and holes
- Variable speed control permits adjustment of milling head for use on various grades of steel & aluminum.
- Guide plate and roller guides insure consistent, highly accurate bevel angles
- Optional anti-abrasion plate and special inserts available for aluminum milling
- Highly-efficient beveling machine up to 10 times faster than grinding
- Ideal solution for radius milling for paint and coating preparation.
- Produces no hazardous dust, greatly improving working environment.
- Lightweight ergonomic design reduces worker fatigue.



Bevel Width	Power	Voltage	Speed	Bevel	Tool Bit Qty.	Weight
(MM)	(HP / KW)	(VOLTS)	(RPM)	(ANGLE)	(Nos.)	(KG)
1-15mm	3/2.25	220-240	2500-7500	20°~ 60°(Standard 3°)	4 or 5	8.5

TUBE SQUARING MACHINE

TS-1250 : The new Model TS-1250 is designed specifically as a tube squarer for autogenous welding applications where micro fitting, tube assemblies, or the gripping of short perch length tubing is required with maximum portability. Now, you can do straight tube and fittings with one machine.

A design extension of our field proven TS-1250, our new "quick collet" provides positive grip with as little as 3/16" straight length. Clean room safe, portable or bench mounted, this machine's variable speed, high torque motor delivers excellent finished on all types of materials and exotic alloys without damaging electro polished surfaces.

ADVANTAGES

Materials include but are not limited to Aluminum Copper nickel alloys Carbon steel Stainless Chrome steel (20% max) Copper

Drive Motor Details : 1100 W, 220 Volts, 50 Hz, 4.8 amp,

Tube Range AND Weight :

Tube OD 1/8" (3.2mm) to 1.5" (38.5mm) & Tube Thickness: 3.2mm max. Weight : 4.5 Kg.

To view demo of above machine please visit our below youtube link <u>https://youtu.be/SV1L52ImSro</u>

(If you cannot click below then either copy and paste the same in the browser or scan below QR code)



TS-1250







This series is portable out-mounted pipe cutting & beveling machine with the following

Advantages:

- easy to operate
- minimal radial space
- lighter weight

It is available in electric or pneumatic version.

APPLICATION

It is mainly used in Petroleum, Natural Gas, Chemicals, Boiler & Nuclear Plant.

PERFORMANCE

Automatic feed mechanism, no manual-adjustment, high efficiency, high quality. Steel or Aluminium Machine body is toroidal cavity construction, can be divided two parts, installed at any space on the pipeline quickly & Safety.

This machine can be used for cutting & beveling process of different types & sizes of pipes, pressure vessels & steam generator, safely & quickly.

WORKING RANGE

10mm to 1500 150mm, Electrical machine is suitable for 220 V, 50 Hz, 12A, 1.2HP to 3 HP.

TECHNICAL PARAMETER

Electric Model	Pneumatic Model	Hydraulic Model	Working Range (O.D. / MM)	Max. Wall Thickness (MM)	Rotating Rate (RPM)
BCBM-80-E	BCBM-80-P	BCBM-80-H	10 - 80	25/50	22
BCBM-150-E	BCBM-150-P	BCBM-150-H	25 - 150	25/50	18
BCBM-160-E	BCBM-160-P	BCBM-160-H	50- 160	25/50	15
BCBM-300-E	BCBM-300-P	BCBM-300-H	150 - 300	25/50	16
BCBM-450-E	BCBM-450-P	BCBM-450-H	300 - 450	25/50	13
BCBM-600-E	BCBM-600-P	BCBM-600-H	450 - 600	25/50	10
BCBM-750-E	BCBM-750-P	BCBM-750-H	600 - 750	25/50	8
BCBM-900-E	BCBM-900-P	BCBM-900-H	750 - 900	25/50	7
BCBM-1050-E	BCBM-1050-P	BCBM-1050-H	900 - 1050	25/50	6

To view demo of above machine please visit our below youtube link <u>https://youtu.be/-hKX8f99LzE</u> (If you cannot click below then either copy and paste the same in the browser or scan below QR code)

To view demo of above machine please visit our below youtube link <u>https://youtu.be/BNaqV8NABtA</u> (If you cannot click below then either copy and paste the same in the browser or scan below QR code)

Note:- Hydraulic or NC model are preferable for pipe OD 1050mm.





To view demo of above machine please visit our below youtube link <u>https://youtu.be/jWPMFTEJAMc</u> (If you cannot click below then either copy and paste the same in the browser or scan below QR code)





To view demo of above machine please visit our below youtube link <u>https://youtu.be/jxFPyBYSqK4</u> (If you cannot click below then either copy and paste the same in the browser or scan below QR code)

PIPE CUTTING & BEVELING MACHINE (AUTO CENTER)



This series is portable out-mounted pipe cutting & beveling machine with the following advantages

- easy to operate
- minimal radial space
- lighter weight
- Self centering feature

It is available in electric or pneumatic version.

APPLICATION

It is mainly used in Petroleum, Natural Gas, Chemicals, Boiler & Nuclear Plant.

PERFORMANCE

Automatic feed mechanism, no manual-adjustment, high efficiency, high quality. Steel or Aluminium Machine body is toroidal cavity construction, can be divided two parts, installed at any space on the pipeline quickly & Safety.

This machine can be used for cutting & beveling process of different types & sizes of pipes, pressure vessels & steam generator, safely & quickly Machine will be of Auto/Self centering type.

WORKING RANGE

10mm to 1500 150mm, Electrical machine is suitable for 220 V, 50 Hz, 12A, 1.2HP to 3 HP.

TECHNICAL PARAMETER

Electric Model	Pneumatic Model	Working Range (O.D. / MM)	Max. Wall Thickness (MM)	Rotating Rate (RPM)
SCBM - 160 - E	SCBM - 160 - P	50 - 160	25	22
SCBM - 230 - E	SCBM - 230 - P	80 - 230	25	15
SCBM - 300 - E	SCBM - 300 - P	150 - 300	25	13
SCBM - 450 - E	SCBM - 450 - P	300 - 450	25	11



SCBM-300-E



SCBM-230-E

To view demo of above machine please visit our below youtube link <u>https://youtu.be/umcoPCa1i91</u> (If you cannot click below then either copy and paste the same in the browser or scan below QR code)

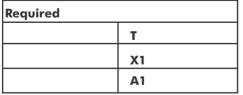


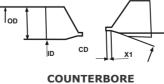


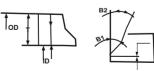
TOOLING CHART

Cutting Tools					
Description	Part Number	Application	Sketch		
Cutting tool Material: AISI M42 Width:25mm Thk:5mm	SCT-5100	Standard Cutting, for most materials up to 30mm.			
Cutting tool Material: AISI M42 Width: 5mm Thk: 5mm Length:200mm	SCT-5200	Longer cutting tool, both ends have blade, for most materials up to 60mm, cutting job only with 2c-6200.			
Cutting tool Material: AISI M42 Width: 25mm Thk: 6mm Length:200mm	SCT-6200	Longer cutting tool, both ends have blade, for most materials up to 60mm, cutting job only with 2c-8200.			
Cutting tool Material: AISI M42 Width: 25mm Thk:8mm Length:200mm	SCT-8200	Longer cutting tool, both ends have blade, for most materials up to 60mm, cutting job only with 2c-6200.			
	B	eveling Tools			
Description	Part Number	Application	Sketch		
Beveling tool Material: AISI M42 Width: 12mm Thk:20mm Length:105mm	SBT-RH1220-300 SBT-RH1220-32.5 SBT-RH1220-37.5 SBT-RH1220-A	Right Hand Standard beveling tool for most materials Up to 30mm.			

Details of Counterbore



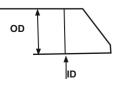




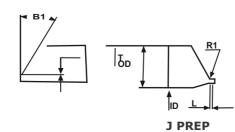


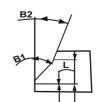
A1





SINGLE BEVEL





COMPOUND J PREP



TOOLING CHART

Description	Part Number	Application	Sketch		
Beveling tool Material: AISI M42 Width:12mm Thk:20mm Length: 105mm	SBT-LH1220-300 SBT-LH1220-37.5 SBT-RH1220-a	Left Hand Standard beveling tool for most materials, up to 30mm.			
Compound Beveling Material: AISI M42	SBT-CB1220-10°x30°	Right hand 10 x 30, For most material up to 30mm.			
Width:12mm Thk:20mm Length: 150mm	SBT-CB1220-10°x37.5°	Right hand 10 x 37.5 as per ASME B[16].25 For most material, up to 30mm.			
Compound Beveling Material: AISI M42	SBT-CB2525-10°x30°	Right hand 10 x 30 , For most Material up to 60mm Fit the heavy wall tool slide.			
Width:25mm Thk:20mm Length: 150mm	SBT-CB2525-10°x37.5°	Right hand 10 x 37.5 as per ASME B[16].25 For most material up to 60mm, t the heavy wall tool slide.			
Beveling tool	SBT-CB2525-10	Longer Beveling tool,			
Material: AISI M42 Width:25mm Thk:25mm	SBT-CB2525-30	both ends have blade, for most materials up to 60mm,			
Length: 200mm	SBT-CB2525-37.5	t the heavy wall tool slide.			
Counter Boring Tools					
Description	Part Number	Application	Sketch		
Counter boring tool Material: AISI M42	SCBT	For pipe counter boring used on counter boring tool slide.			

*Consult with us for special application

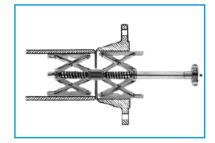


TOOLING CHART

Spider Clamp 3000 Series

- Designed for easiest and accurate alignment of short pipes/pipe to flanges/nozzles.
- Easily locating areas for welding.
- Self centering & available for stainless steel.


Part No.	Range (mm)	Weight (Kgs)
3000-1	54-140	1.25
3000-2	85-220	3.6



Spider Clamp 4000 Series

- Consist of two separate clamps flxed on self centering shaft.
- Allow independent expansion of clamps operated by Knob and result perfect alignment for pipe to pipe/ pipe to Flange.
- Also available for Stainless Steel applications

Part No.	Range (mm)	Weight (Kgs)
4000-1	54-140	1.25
4000-2	85-220	3.6
4000-3	120-350	10.5
4000-4	180-520	27
4000-5	400-900	39



Elbow Spider Clamp 5000 Series

- Two independent clamps is used for clamping flanges to elbows.
- The lower expanding clamp has strong gripping feet which insert
- into the bend and are tightened by means of the knob.Also available for Stainless Steel applications

Part No.	Range (mm)	Weight (Kgs)
5000-1	54-155	1
5000-2	85-195	3.3
5000-3	120-315	9.5
5000-4	180-520	23



ш

FLANGE FACING & MACHINE



SSFFM Series - OD Mounted Flange Facing Machine

FEATURES:

- Designed to Process bevelling & Facing of heavy-duty pipes & flanges.
- OD mounted, mechanical swelling, Safe & reliable.
- Process the ange face, Seal groove, and serrated finish.
- Equipped with three-axis servo feed system, processes the complex end bevel.
- Swivel tool post for grooves, RTJ flanges and bevels.
- Continuous groove facing feeds.



SPECIFICATIONS:

DRIVE	SIZE	CLAMPING RANGE OD (mm)	ROTATING (RPM)	SERRATED SPIRAL	BEVELING	FACING & GROOVE
Pneumatic	500	100-500	14	х	\checkmark	✓
	1000	500-1000	10	х	\checkmark	1
	1500	1000-1500	8	х	\checkmark	1
Electric Controller	3000	1500-2500	4	х	\checkmark	✓
	500-II	100-500	14	1	\checkmark	1
	1000-II	500-1000	10	1	\checkmark	✓
Hydraulic	1500-II	1000-1500	8	1	\checkmark	1
	3000-II	1500-2500	4	1	\checkmark	1

FLANGE FACING MACHINE



PIPE ACCESSORIES

BHARTIYA FIXED & FOLDING STANDS

- Upto 1500kg load capacity
- Adjustable height upto 48"
- Option to choose from fix & folding base
- Standard v head cover to 12" & larger v head covers 24"
- Weight 8 kgs.

HEAVY DUTY BEAM ROLLER

- Options available from 1 10 tons
- Covering range upto 60" pipe diameter
- Easy installation on i beam
- Can be used on stainless steel

CHAIN CLAMPS

BSCC Series Single Chain Clamps

- Options available to choose from Steel and CS
- Easy adjustment .
- Different models covering range upto 72 inches .
- Double chain clamps also available for heavy walls thickness.
- Larger sizes also available on request .

BDCC Series Double Chain Clamps

- Bhartiya heavy duty double chain reforming alignment clamp.
- Covers ranges from 10" upto 72" also available in steel.
- Reforms pipes on both sides of the weld joint to schedule 80 and above wall thicknesses.
- Heavy duty Jackbars are listed for the pipe range

Scissor Clamps 1000 Series

- · Accurate pipe alignment of equal/ unequal on a center line.
- · Easy operational hassle free & easily accessible for welding

Part No.	Range (mm)	Weight (Kgs)
1000-1	10-77	2.1
1000-2	40-140	5.9
1000-3	75-330	26











I

< ∅

FLANGE FACING MACHINE





Standard Tool Slide

Clamshell c/w the standard tool slide as standard supply With standard tool bits, achieve cut/bevel up to 30mm wall thicknesses in one pass.

Heavy Wall Tool Slide

Tracking Tool Slide

Specially designed for heavy walled pipe, especially for power plants. With special tool bits, cut/bevel wall thickness has no limitations in multiple passes.

O.D. tracking slide compensates for out-of-round pipe Travel along the O.D makes the bevel face balanced.

Usually applied on large size diameter pipe.





Performs counter boring Tool Feed: Manually Max. Travel: 70mm



OUR MAJOR CLIENTS

Please see below our robust and valued client list that uses BHARTIYA products repeatedly. We take pride in our partnerships and the ability to grow with such amazing group of companies.





	SHINGARE INDUSTRIES PVT. LTD. Formerly known as Bharatiya Industries	Authorised Dealer
\$	Manufactuer & Exporter of Tube Cleaners, Flexible Shafts,Tube Tools,Pipe Bevelling Machines, Torque Tools, Grinding Tools, Tapping Tools.	
•	A-48 B Osiya Mataji Compound, Village Kalher, Tal. Bhiwandi, Dist. Thane - 421302, Maharashtra,	
	+91 22 25854509 + 91 90290 05461 🖨 +91 22 25883527 🐱 bharatflex@yahoo.com spradip@tubecleaner.co.in	